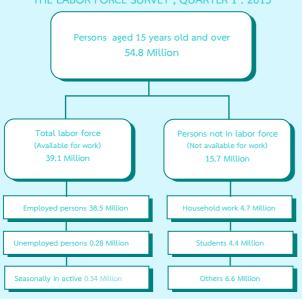
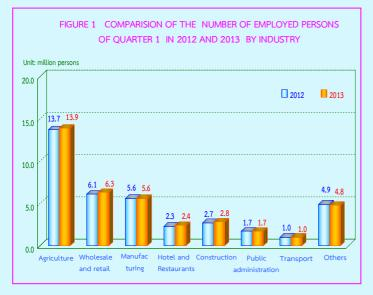
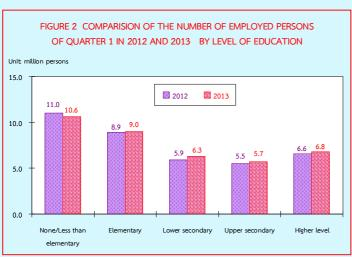
EXECUTIVE SUMMARY LABOR FORCE SURVEY IN THE 1 st QUARTER OF 2013





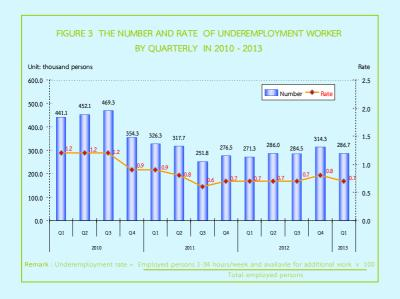


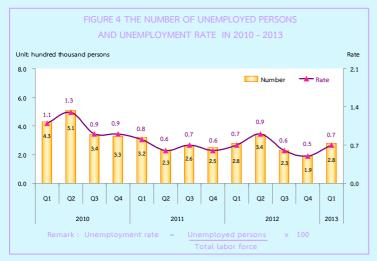


Some major findings from the 1st Quarter of the 2013 Labor Force Survey showed that there were 54.8 million people, aged 15 years and over, of these, 39.1 million were in the labor force (38.5 million were employed, 0.28 million were unemployed and 0.34 million were seasonally inactive labor force) and 15.7 million were not in the labor force (4.7 million were household work, 4.4 million were students and 6.6 million were others).

Comparing to the same period of 2012, the number of persons employed increased by 0.5 million (from 38.0 million to 38.5 million) or 1.3%. It was found that the number of employed persons in non – agriculture sector increased by 0.3 million (from 24.3 million to 24.6 million). This increment was found in various industry, such as Wholesale and retail about 0.2 million, Hotel and Restaurants and Construction about 0.1 million. Those in agriculture sector increased by 0.2 million (from 13.7 million to 13.9 million).

Comparing level of educational attainment of the employed persons to the same period of 2012, it was found that the number of employed persons with lower secondary level increased by 0.4 million, upper secondary level and higher lever increased by 0.2 million, elementary level increased by 0.1 million. However employed persons with no education and with less than elementary decreased by 0.4 million.



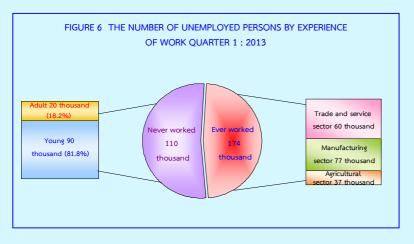


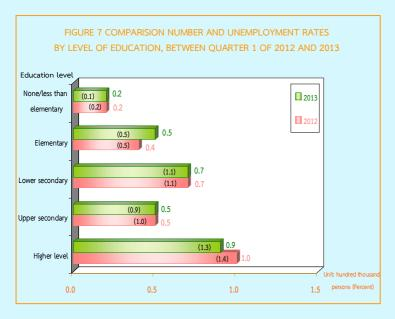


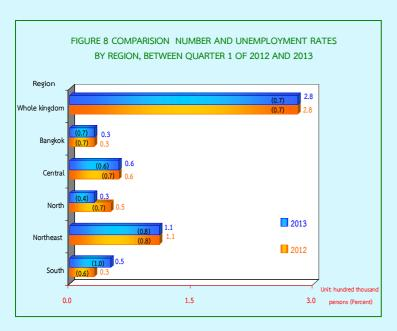
If the operation is not fully considered or function below the level of the working hours (defined as working less than 35 hours per week and available for additional work) in the first quarter 2013, showed that the number of people who work less than half a million of 2.9 held that those who work in this group, even if it is working, but it is not working at full capacity. Because they also have more time to work on their own. If the rate was lower when compared with the total number of 0.7%.

However, when compared with the reaction time of the year 2012, the number of underemployment worker increased by 15 thousand. Function below the level of the working hours rate did not change same period of last year.

In the 1 st quarter 2013, there were 0.28 million or 0.7% of unemployed persons. Comparing to the same period of last year, the number of unemployed persons did not change. Considering by age group, it is noticeable that there were 0.16 million or 3.4% found in a teenager group (15-24 years old) and 0.12 million or 0.4% in adult group (25 years and over). Comparing to the same period of 2012, the number of unemployed persons increased by 30 thousand (from 0.13 million to 0.16 million), in the teenagers'. The adult group decreased by 30 thousand (from 0.15 million to 0.12 million).







Concerning work experience of unemployed persons, about 110 thousand out of 284 thousand, had no experience in work, with these 90 thousand were from the teenager group, and 20 thousand from the adult group, about 174 thousand of unemployed persons have ever worked. Looking at the distribution of unemployed persons, about 77 thousand, were from manufacturing, 60 thousand were from the trade and service sector, and the least of about 37 thousand were from agriculture sector.

Data in the 1st Quarter 2013, showed that the higher level of education attainment, the higher number of unemployed, it is clearly seen that 90 thousand with the highest level of educational attainment were unemployed, followed by 70 thousand, with lower secondary, 50 thousand, with upper secondary level and with elementary level, and around 20 thousand with no education and with less than elementary.

Comparing the number of unemployment by region with the same period of last year, it showed that the number of unemployed persons in the South increased by 20 thousand, but the North decreased by 20 thousand, while the unemployment persons did not change in Bangkok, the Central, and the Northeast.

In sum, the results of the 1st Quarter in the 2013, Labor Force Survey revealed that the over all unemployment rates did not change same period of last year. A decrease appeared in most of the regions; the North by 0.3 (from 0.7% to 0.4%), the Central by 0.1 (from 0.7% to 0.6%). Those South increase by 0.4 (from 0.6% to 1.0%), while the unemployment rate did not change in the Bangkok and the Northeast.